## ROTARY MOTORIZED VALVES

# ACTUATOR SERIES 90 3-POINT

ESBE actuator Series 90 for operating ESBE mixing valves DN 15–150. This series is provided with adjustable cam discs to obtain an operating range 30°–180° or even 270°, depending on version, which makes the series very flexible.

## OPERATION

The ESBE series 90 actuator is a compact actuator for operating rotary mixing valves. The actuator is reversible and is provided with limit switches which are actuated by cam discs. By adjusting the cam discs an operating range from 30° to 180° can be obtained except for 1205 33 00 which has an operating range of 270°. The actuator is provided with a disconnection for manual operation and has an indication on the front showing valve position.

The 3-point signal control actuator is available for 24 V AC, 50/60 Hz, or 230V, 50 Hz with different running times as shown in the table.

## OPTIONS

Separate auxiliary switch, see table next page marked \*\* Art. No. 98100690







Turn the valve to the

desired position.

To operate the valve manually, push the button and use the lever. The electric current is automatically disconnected as long as the button is in the lower position.



To return to automatic operation, bring the lever to the position where it locks, and the button returns to the upper position. The current supply is now connected.





### SUITABLE MIXING VALVES





#### ADAPTOR KITS

Required adaptor kits for easily fitting onto an ESBE rotary mixing valve is available in two different styles. Adaptor kit designed for ESBE mixing valve series MG, G, F, BIV, H, HG is supplied with each actuator. Adaptor kits for ESBE mixing valve series VRG and VRB can be ordered separetely. Art. No.

16051300 (= supplied with actuator)

ESBE valve series MG, G, F, BIV, T, TM, H, HG
16053400 (= supplied with Art. No. 12053300)
ESBE valve series MG, G, F, BIV, T, TM, H, HG

	_ BODE (and other	0 101 0, 0, 1,		1101, 11, 110
16053300		ESBE valve	series	VRG, VRB

Adaptor kits for other mixing valves and valves built-into boilers are available as follows:

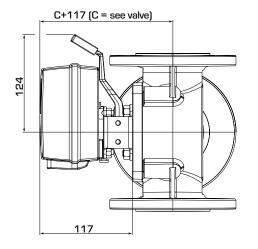
Art. No.	
16053500	BRV
16053900	Honeywell Centra ZR, DR, DRG, DRU
	(DN15 – DN50)
16051700	Honeywell Centra Kompakt DRK/ZRK
16051900	CTC, linear movement
16053600	BRV, Meibes, Oventrop, Watts
16051300	Sauter MH32H42
16052500	Siemens VBG31, VBI31, VBF21, VCI31
16051400	TA–VTR, TA–STM
16052600	Schneider Electric/TAC-TRV
16051500	Viessmann (DN20 – DN25)
16051800	WITA

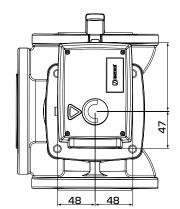
	Λ.
TECHNICAL DAT	н.

Ambient temperature:	max. +55°C
	min. –15°C
Power supply:	24 ± 10% V AC, 50 Hz
	230 ± 10% V AC, 50 Hz
Power consumption:	Actuator 24 V AC, 2 VA
	Actuator 230 V AC, 5 VA
Enclosure rating:	IP 54
Protection class:	I
Torque:	See table
Rating auxiliary switch:	
Weight:	



# ACTUATOR SERIES 90 3-POINT





Installation dimensions for Actuator Series 90 with ESBE series MG, G, F, T/TM, H/HG and BIV mixing valves

### SERIES 90, 3-POINT 24 V AC

Art. No.	Reference	Voltage [V AC]	Running time 90° [s]	Torque [Nm]	Control signal*	Remark
12050200	91	24	15 5 3-pc	Quesiet CDDT	Separate auxiliary switch as option * *	
12050400	91M	24	15	5	3-point SPDT	With premounted auxiliary switch
12050600	92	24	60	CO 45		Separate auxiliary switch as option * *
12051100	92M	24	60	15	3-point SPDT	With premounted auxiliary switch
12050700	92-2	24	120	15	3-point SPDT	Separate auxiliary switch as option**
12050900	92-2M	24	120	15		With premounted auxiliary switch
12051300	93	24	0.40	4 -	15 3-point SPDT	Separate auxiliary switch as option**
12051500	93M		240	10		With premounted auxiliary switch

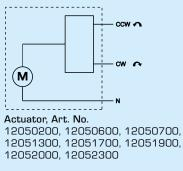
## SERIES 90, 3-POINT 230 V AC

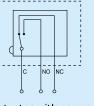
Art. No.	Reference	Voltage [V AC]	Running time 90° [s]	Torque [Nm]	Control signal*	Remark
12051700	94	230	15	5		Separate auxiliary switch as option * *
12051800	94M	230	15	5	3-point SPDT	With premounted auxiliary switch
12051900	95	000	60	15	3-point SPDT	Separate auxiliary switch as option * *
12052200	95M	230	60	15		With premounted auxiliary switch
12052000	95-2	230	120	15	3-point SPDT	Separate auxiliary switch as option * *
12052100	95-2M	230	120	10		With premounted auxiliary switch
12053300	95-270M	230	50***	5	3-point SPDT	With premounted auxiliary switch Operating range 270°
12052300	96	000	240	15	3-point SPDT	Separate auxiliary switch as option * *
12052400	96M	230	240	10		With premounted auxiliary switch

\* 3-point SPDT = Single Pole Double Throw \*\*\* Running time 270° - 150s (preset)

## WIRING

The actuator should be preceded by a multi-pole contact breaker in the fixed installation.





Auxiliary switch

Actuator with premounted auxiliary switch, Art. No. 1205 (04) 00, (09), (11), (15), (18), (21), (22), (24), [33] These actuators are supplied with one auxiliary switch. To set the switch position, remove the actuator cover and turn the cam sleeve to the desired position.

